

Stretta UP-R

Technical Data

Made for

≰iPhone | iPad | iPod



Earhook

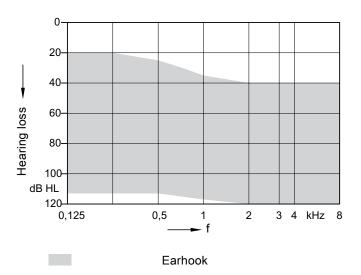
- 82 dB / 140 dB SPL (2 ccm coupler)
- 86 dB / 144 dB SPL (ear simulator)

Stretta UP-R | Technical Data

Туре	Earhook	
	2 ccm coupler	Ear simulator
Output sound pressure level		
OSPL 90 at 1.6 kHz	_	135 dB SPL
OSPL 90 (Peak)	140 dB SPL	144 dB SPL
HFA-OSPL 90	133 dB SPL	_
Gain		
FOG at 1.6 kHz	_	77 dB
FOG (peak)	82 dB	86 dB
HFA-FOG	74 dB	-
Reference test gain	56 dB	60 dB
Frequency, noise and directivity		
Frequency range	100 – 5400 Hz	100 – 5400 Hz
Equivalent input noise	18 dB SPL	18 dB SPL
Total harmonic distortion at 500 / 800 / 1600 / 3200 Hz	5/1/1/1%	5/2/2/-%
Tinnitus Function broadband	94 dB SPL	_
AI-DI	3.8 dB	
Inductive coil sensitivity		
MASL (1 mA/m) at 1.6 kHz	_	108 dB SPL
HFA MASL (1 mA/m)	104 dB SPL	_
HFA SPLITS (left/right)	116 / 116 dB SPL	_
RSETS (left/right)	0 / 0 dB	_
HFA SPLIV	116 dB SPL	-
Battery		
Battery runtime (without streaming)	up to 61 h	
Battery runtime (incl. 5 h streaming)	up to 57 h	
IRIL IEC 60118-13:2016 Ed. 4.0		
700-960 MHz (rating)	user	
1400-2000 MHz (rating)	user	
2000-2700 MHz (rating)	user	
ANSI C63.19-2011		
800-950 MHz (rating)	M4/T4	
1600-2500 MHz (rating)	M4/T4	

Please find additional information to the values on page "Further Information".

Stretta UP-R | Fitting Range



Earhook | Basic Data

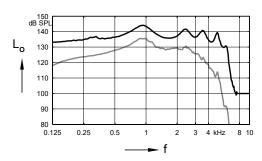
2 ccm coupler

150 dB SPL 140 130 120 110 100 90 80 0.125 2 3 4 kHz

Max. Output sound pressure $(L_1 = 90 dB)$

Full on gain $(L_1 = 50 \text{ dB})$

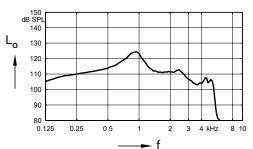
Ear simulator



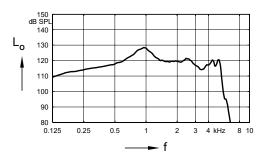
Max. Output sound pressure

 $(L_1 = 90 \text{ dB})$

Full on gain $(L_1 = 50 \text{ dB})$

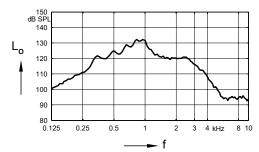


Frequency response $(L_1 = 60 \text{ dB})$

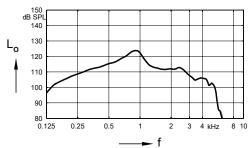


Basic acoustic response $(L_i = 60 dB)$

Inductive response



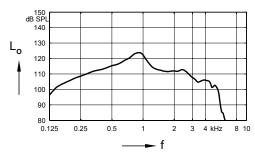
Inductive response (H = 10 mA/m)



SPLITS curve (H = 31.6 mA/m)

SPLITS curve right

(H = 31.6 mA/m)



SPLIV curve (H = 31.6 mA/m)

Stretta UP-R | Features and Accessories

Dynamic Soundscape Processing	
OVP (Own Voice Processing) 1)	
Sound Clarity	
Signal processing (channels) / Gain&MPO (handles)	32 / 16
Hearing programs	6
Extended dynamic range	✓
Extended bandwidth	_
EchoShield	_
HD Music (presets)	3
eWindScreen ²⁾	Binaural
Speech and noise management	✓
SoundSmoothing	✓
Feedback cancellation	✓
Speech Quality	
Directionality (Automatic / Adaptive)	Binaural
Spatial SpeechFocus 1) 3)	✓
TwinPhone ¹⁾	✓
Frequency compression	√
Wearer Interaction	
Signia App (iOS and Android)	✓
Spatial Configurator	✓
Adaptive Streaming Volume 4)	✓
Direct Streaming	✓
Made for iPhone	✓
Tinnitus	✓
Notched Amplification Therapy	_
Tinnitus noise therapy signal	✓
Fitting	✓
Smart Optimizer and Data Logging	✓
Acclimatization manager	✓
InSituGram	✓
AutoFit	√
TeleCare	✓
Remote Services	✓
1) req. bilateral fitting	highest feature pe

¹⁾ req. bilateral fitting

highest feature performance √ available — not available O optional

²⁾ Binaural used in dedicated programs

³⁾ Right / left directionality available only in "Stroll Program" and via the Spatial Configurator

⁴⁾ streaming only

Stretta UP-R | Features and Accessories

Style specific features	
Ingress Protection Rating	IP68
Charging contacts	√
Battery Size	
Battery door on/off function	_
Nanocoated housing	√
e2e wireless 3.0	√
User controls coupling via e2e	√
Wireless programming	√
Instrument configurations	
Flat cover	_
Rotary volume control	_
Push button	_
Rocker switch	√
Color conversion kit	0
Color conversion kit with T-Coil	_
T-Coil	✓
Battery door - child lock	_
Small earhook	0
Programming accessories	
ConnexxAir / ConnexxLink	 /
Noahlink Wireless	0
Programming adapter / cable	_
Accessories	
Charger BTE SP	Mandatory
miniPocket	0
StreamLine TV	0
StreamLine Mic	0

 \checkmark available — not available O optional

Stretta UP-R | Further information

Abbreviations

The following abbreviations are used in this datasheet:

OSPL Output Sound Pressure Level **HFA** High Frequency Average

FOG Full-On Gain

MASL Magneto Acoustical Sensitivity Level

SPLITS Coupler SPL for an Inductive Telephone Simulator

RSETS Relative Equivalent Telephone Sensitivity

SPLIV SPL In a Vertical magnetic field AI-DI Articulation Index - Directivity Index **IRIL** Input Related Interference Level RTF Reference Test Frequency

Standards

- ▶ All measurements with the 2 ccm coupler were performed according to ANSI S3.22-2014 and IEC 60118-0:2015 if applicable.
- ▶ All measurements with an ear simulator were performed according to IEC 118-0/A1:1994 and to DIN 45605 (frequency range) if applicable.
- Curves and figures representing FOG are measured with 20 dB reduction and 70 dB SPL input level.
- Figures representing Equivalent Input Noise incorporate a moderate expansion.
- Tinnitus noiser measurement conditions: all tinnitus single frequency sliders in max position, master volume slider in default position (0 dB) and local volume control in default position.
- Inductive coil sensitivity values, inductive response curves and T ratings apply for instruments with telecoil only.
- ▶ The current consumption is measured in reference test setting (RTS) according to the applicable standards. Due to the settling behaviour of hearing instruments supporting RF (radio frequency), the battery current is measured 3 minutes after turning on (note: no pairing)
- ▶ The battery runtime is based on first fit settings using 80 % of the fitting range and an ISTS (International Speech Test Signal) input signal at 65 dB SPL (note: pairing established). The actual battery runtime is determined by battery quality, hearing loss, sound environment, usage and activated feature set. Regarding RF usage (Bluetooth streaming) two different conditions are considered.
- The following acoustic connections / ear pieces were used:
 - Earhook

Special note for instruments with built-in lithium-ion rechargeable battery

▶ The runtime of all lithium-ion rechargeable batteries reduces over time. The estimates are based on fresh lithium-ion rechargeable battery capacity. Under normal operating conditions, the battery will retain up to 80 % of its initial capacity after 2 years of use. Please note that battery performance will vary depending on individual usage patterns and environmental conditions.

≰iPhone | iPad | iPod

"Made for iPod", "Made for iPhone", and "Made for iPad" mean that an electronic accessory has been designed to connect specifically to iPod, iPhone, or iPad, respectively, and has been certified by the developer to meet Apple performance standards. Apple is not responsible for the operation of this device or its compliance with safety and regulatory standards. Please note that the use of this accessory with iPod, iPhone, or iPad may affect wireless performance.

The information in this document contains general descriptions of the technical options available, which do not always have to be present in individual cases and are subject to change without prior notice. The required features should therefore be specified in each individual case at the time of conclusion of the respective contract.

Legal Manufacturer

WSAUD A/S Nymøllevej 6 3540 Lynge Denmark

Order No. 04712-99T01-7600 © 05.2021, WSAUD A/S All rights reserved

Subject to change without prior notice



⚠ WARNING

Choking hazard posed by small parts.

▶ This instrument is not intended for the fitting of infants, children under 3 years or persons of mental incapacity.



MARNING

Instrument has an output sound pressure level of 132 dB SPL or more. Risk of impairing the residual hearing of the user.

► Take special care when fitting this instrument.